### S21F1C-P05MJG0-350S

# series\_f

# type\_s2

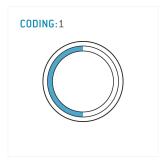


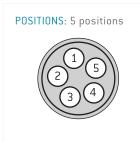
#### **General information**

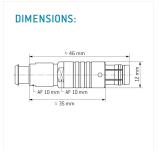
Part number	S21F1C-P05MJG0-350S	
Termination	solder	
Size	1	
Locking principle	push	
Coding	1_halfshell	Illustrations may diffe
Cable Diameter	cable_mini_35	Dimensions, unless of
Cable outlet	bend_relief	



Illustrations may differ from original product. Dimensions, unless otherwise specified, in mm.







The pin layout corresponds to the view on the termination area

## **Contact insert description**

Number of contacts	5
Contact type	pins
Contact diameter	09mm
Insulator material	peek
Wire cross section	22_awg
Termination	solder
Termination diameter	085mm

reverse\_gender\_on\_request

### **Technical information**

safety\_text

Max. creepage and air clearance distance	08 <sub>_</sub> mm	08_mm
Nominal current single contact	075_a	iec_60512_5_2
Nominal current insert	5,625 A	vde_0298_4
Test voltage	135_kv_ac	sae_13441

# Mechanical and environmental data

Degree of protection*	ip50
Operating temperature	40_120_c
Mating cycles	5000

mated\_unmated

## Material and surface treatments

Housing	m_chrome
Contact	cu_alloy_gold

safety\_text\_2 ul\_text illustrative\_text